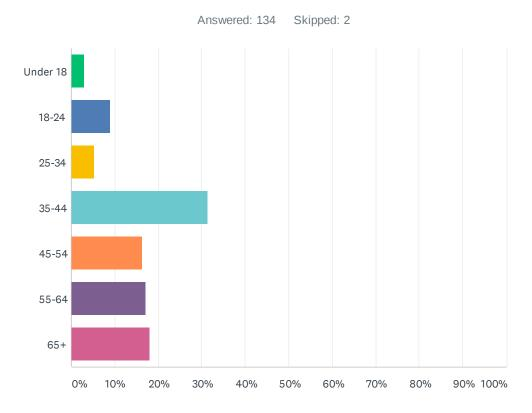
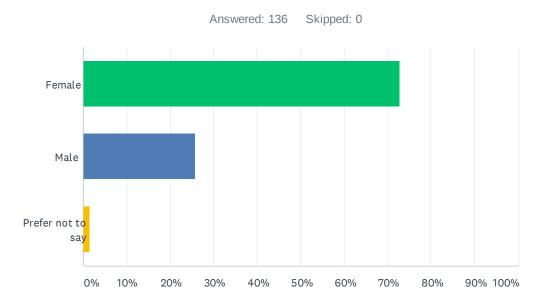
Q1 What is your age?



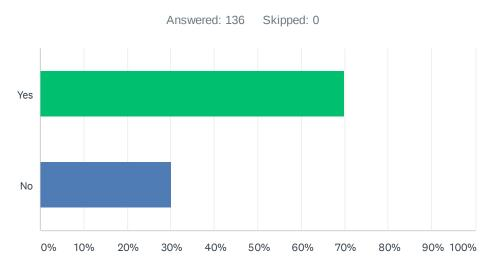
| ANSWER CHOICES | RESPONSES | |
|----------------|-----------|-----|
| Under 18 | 2.99% | 4 |
| 18-24 | 8.96% | 12 |
| 25-34 | 5.22% | 7 |
| 35-44 | 31.34% | 42 |
| 45-54 | 16.42% | 22 |
| 55-64 | 17.16% | 23 |
| 65+ | 17.91% | 24 |
| TOTAL | | 134 |

Q2 How would you describe your gender?



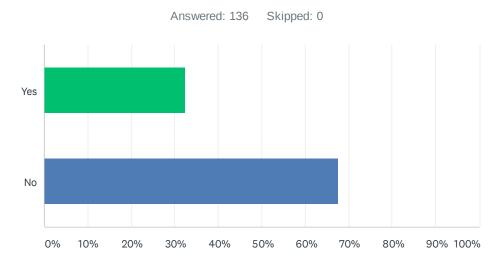
| ANSWER CHOICES | RESPONSES | |
|-------------------|-----------|-----|
| Female | 72.79% | 99 |
| Male | 25.74% | 35 |
| Prefer not to say | 1.47% | 2 |
| TOTAL | | 136 |

Q3 Are you a resident of Culworth Parish?



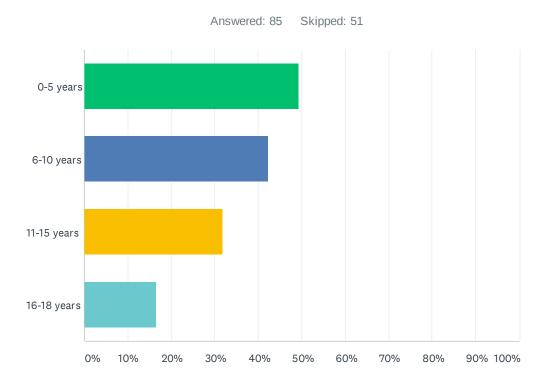
| ANSWER CHOICES | RESPONSES | |
|----------------|-----------|-----|
| Yes | 69.85% | 95 |
| No | 30.15% | 41 |
| TOTAL | | 136 |

Q4 Do you have a children/grandchildren/family member who attends Culworth Church of England Primary Academy?



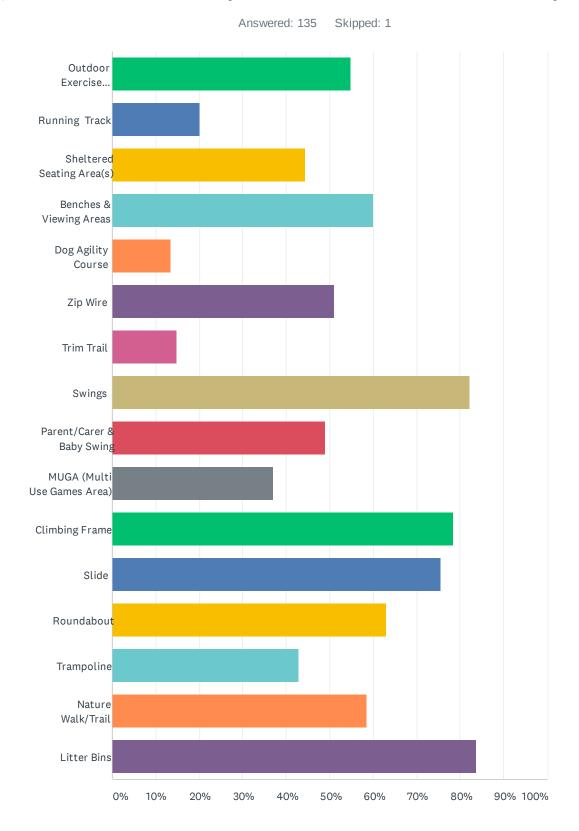
| ANSWER CHOICES | RESPONSES | |
|----------------|-----------|-----|
| Yes | 32.35% | 44 |
| No | 67.65% | 92 |
| TOTAL | | 136 |

Q5 If any, what are the ages of the children/grandchildren in your household? (Check all that apply)



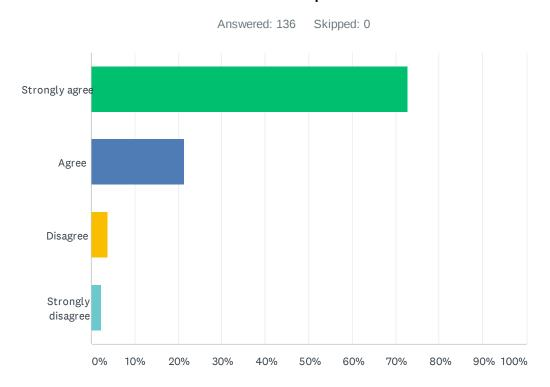
| ANSWER CHOICES | RESPONSES | |
|-----------------------|-----------|----|
| 0-5 years | 49.41% | 42 |
| 6-10 years | 42.35% | 36 |
| 11-15 years | 31.76% | 27 |
| 16-18 years | 16.47% | 14 |
| Total Respondents: 85 | | |

Q6 What facilities would you use/like to see in a Community Park?



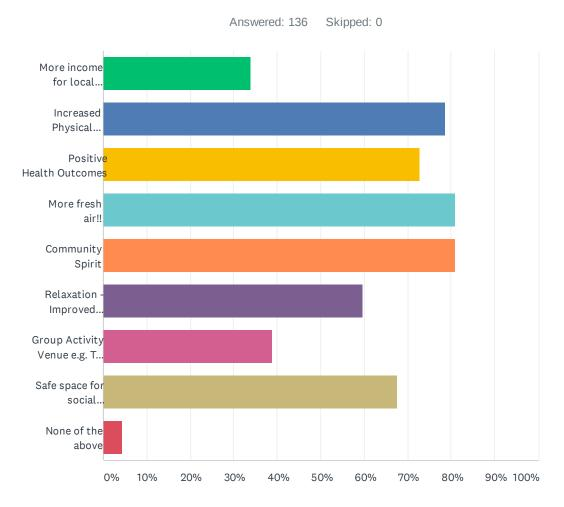
| ANSWER CHOICES | RESPONSES | |
|-----------------------------|-----------|-----|
| Outdoor Exercise Equipment | 54.81% | 74 |
| Running Track | 20.00% | 27 |
| Sheltered Seating Area(s) | 44.44% | 60 |
| Benches & Viewing Areas | 60.00% | 81 |
| Dog Agility Course | 13.33% | 18 |
| Zip Wire | 51.11% | 69 |
| Trim Trail | 14.81% | 20 |
| Swings | 82.22% | 111 |
| Parent/Carer & Baby Swing | 48.89% | 66 |
| MUGA (Multi Use Games Area) | 37.04% | 50 |
| Climbing Frame | 78.52% | 106 |
| Slide | 75.56% | 102 |
| Roundabout | 62.96% | 85 |
| Trampoline | 42.96% | 58 |
| Nature Walk/Trail | 58.52% | 79 |
| Litter Bins | 83.70% | 113 |
| Total Respondents: 135 | | |

Q7 A Community Park is needed here in Culworth? Please choose one of the below options



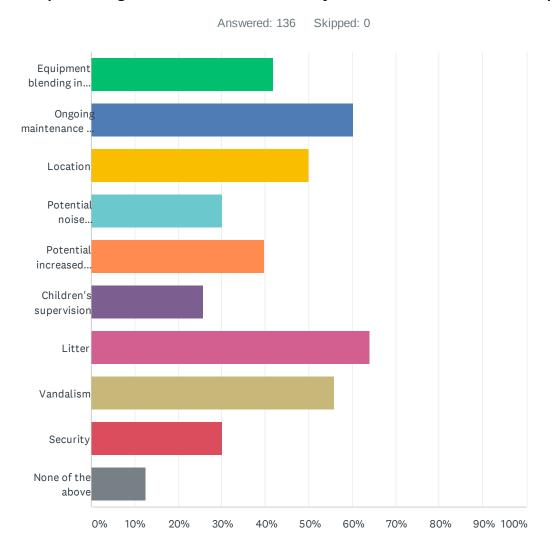
| ANSWER CHOICES | RESPONSES | |
|-------------------|-----------|-----|
| Strongly agree | 72.79% | 99 |
| Agree | 21.32% | 29 |
| Disagree | 3.68% | 5 |
| Strongly disagree | 2.21% | 3 |
| TOTAL | | 136 |

Q8 How might the community/your family/ extended family & friends benefit from the Community Park? Check all that apply



| ANSWER CHOICES | RESPONSES | |
|--|-----------|-----|
| More income for local businesses? | 33.82% | 46 |
| Increased Physical Activity | 78.68% | 107 |
| Positive Health Outcomes | 72.79% | 99 |
| More fresh air!! | 80.88% | 110 |
| Community Spirit | 80.88% | 110 |
| Relaxation - Improved Mental Health | 59.56% | 81 |
| Group Activity Venue e.g. Tai Chi | 38.97% | 53 |
| Safe space for social gatherings - reduced isolation | 67.65% | 92 |
| None of the above | 4.41% | 6 |
| Total Respondents: 136 | | |

Q9 Which of the below concerns (if any) do you feel need to be considered when planning Culworth Community Park. Check all that apply



SurveyMonkey

| ANSWER CHOICES | RESPONSES | |
|--|-----------|----|
| Equipment blending in with surrounding countryside | 41.91% | 57 |
| Ongoing maintenance of community park | 60.29% | 82 |
| Location | 50.00% | 68 |
| Potential noise disturbance | 30.15% | 41 |
| Potential increased parking | 39.71% | 54 |
| Children's supervision | 25.74% | 35 |
| Litter | 63.97% | 87 |
| Vandalism | 55.88% | 76 |
| Security | 30.15% | 41 |
| None of the above | 12.50% | 17 |
| Total Respondents: 136 | | |

Q10 Please use the below box to add any other comments on the proposal for the Community Park

Answered: 61 Skipped: 75